

Perinatal Health Report

Supplementary Maps 2015/16



This document displays the following information by Resident Local Health Area (LHA):

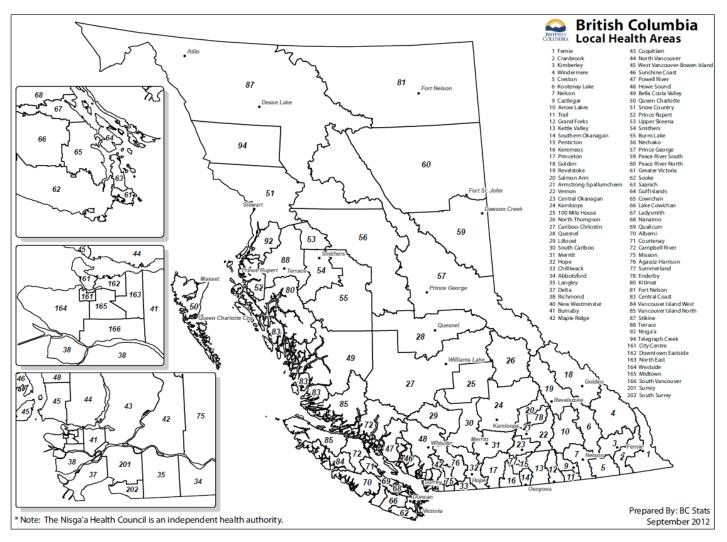
Maternal	Newborn
Delivery count	Birth count
Teen delivery rate	Exclusive breast milk
Advanced maternal age	Low birth weight
Pre-pregnancy obesity	Congenital anomalies (5 year rate)
Smoking during pregnancy	
Alcohol as a risk in pregnancy	
Substance use in pregnancy	
Mental health	

Cite this document: Perinatal Services BC (July 2017). *Perinatal Health Report: Supplementary Maps 2015/16*. Vancouver, BC.



Local Health Areas

BC Stats defines Local Health Areas



About the Data

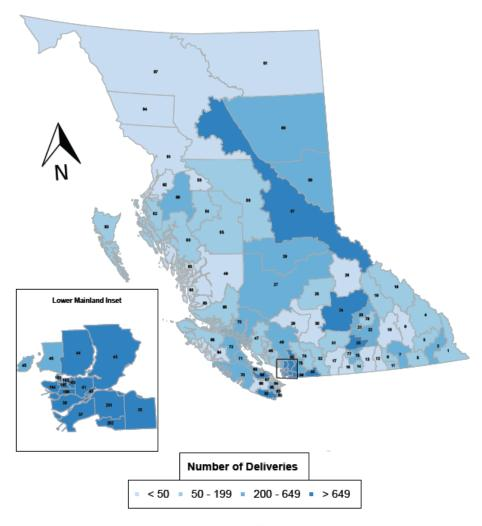
- Data come from linked delivery (maternal) and newborn records in the <u>BC Perinatal Data</u> <u>Registry</u> where the mother was discharged between April 2015 and March 2016
 - April 2011 to March 2016 for congenital anomaly data
 - See <u>Perinatal Health Reports</u> for details
- Regional variations—especially in lifestyle risk and social concerns like use of alcohol, tobacco, and other substances during pregnancy—may result from differences in prevalence and/or in how providers talk to and document these conversations with women.

About the Maps

- The delivery (page 6) and birth (page 14) maps provide important contextual information about the number of events in each LHA
- Most of the BC population lives within a small geographic area
 - The Lower Mainland is <5% of the land mass of BC but includes half of the births in BC
- Variations within each LHA are not visible on this type of map
- Trends over time may be visible once additional years of mapped data are released

Total Deliveries by Resident LHA April 1, 2015 to March 31, 2016

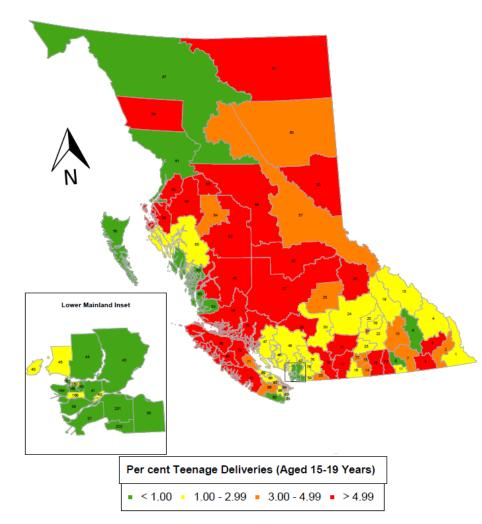
- There were 43,989
 deliveries in BC
 between April 1, 2015
 and March 31, 2016
- 22,438 deliveries (51%)
 were to women who
 lived in the Lower
 Mainland





Teenage Deliveries by Resident LHA April 1, 2015 to March 31, 2016

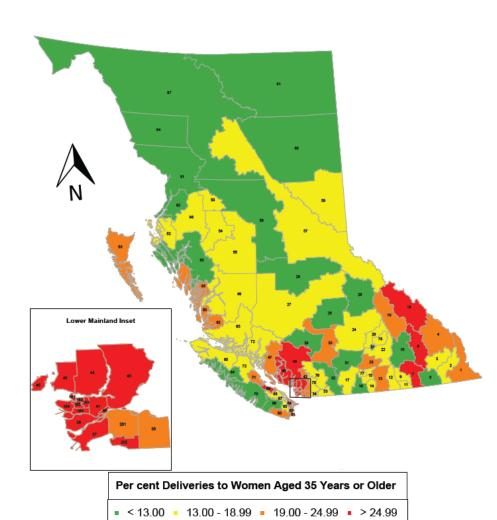
- Teen mothers are at risk of health problems for themselves and their babies
- Teen pregnancy is more common among socially disadvantaged populations
- 1.8% of all deliveries in BC were to teens 15-19 years of age
- Calculation: Per cent deliveries (live births, stillbirths, and late terminations) to women 15-19 years of age





Advanced Maternal Age by Resident LHA April 1, 2015 to March 31, 2016

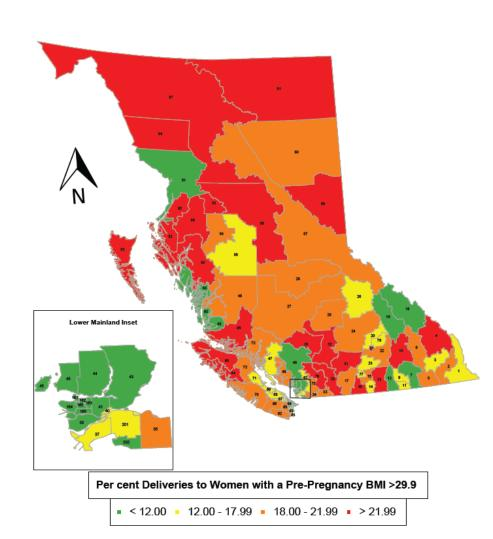
- Older mothers are at increased risk of medical risks for themselves and their babies
- One in four (25%) deliveries in BC is to a woman aged 35 years or older
- Calculation: Per cent deliveries (live births and stillbirths) to women aged 35 years of age or older





Pre-Pregnancy Obesity by Resident LHA April 1, 2015 to March 31, 2016

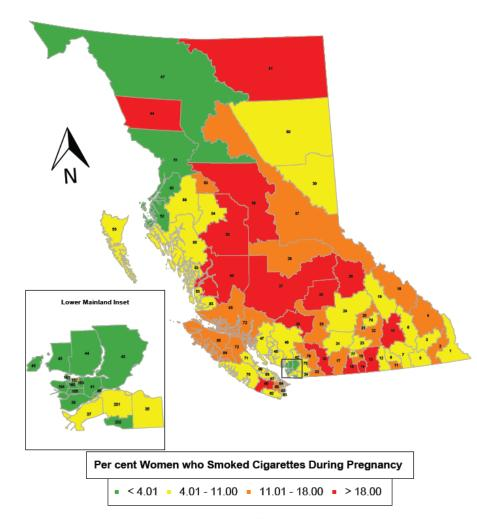
- Pre-pregnancy obesity is associated with maternal medical complications, risk of cesarean delivery, and risk of fetal anomalies.
- 14% of deliveries in BC are to women who were obese before pregnancy
- Calculation: Per cent deliveries to women with BMI >29.9 among deliveries with known BMI
- NOTE: Due to missing information, BMI could not be calculated for 23% of deliveries in 2015/16





Smoking by Resident LHA April 1, 2015 to March 31, 2016

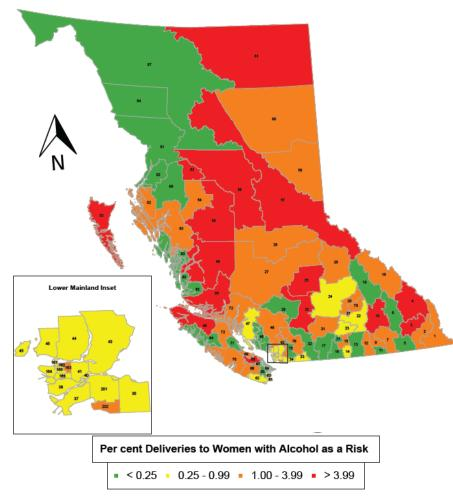
- Cigarette smoking during pregnancy is associated with prematurity and low birth weight
- The BC <u>2023 target</u> is 4%;
 LHAs shaded green have achieved this target
- 6.6% of deliveries in BC are to women who smoked during pregnancy
- Calculation: Per cent deliveries to women who smoked at any time during pregnancy





Alcohol as a Risk by Resident LHA April 1, 2015 to March 31, 2016

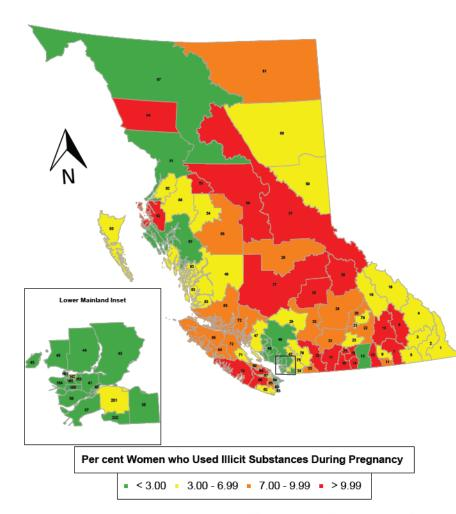
- Alcohol can harm a developing fetus; <u>Canada's</u> <u>Low Risk Alcohol Drinking</u> <u>Guidelines</u> recommend pregnant women abstain from alcohol
- 1.1% of deliveries in BC are to women with alcohol noted as a risk
- Calculation: Per cent deliveries to women whose providers noted alcohol as a risk to the pregnancy





Substance Use by Resident LHA April 1, 2015 to March 31, 2016

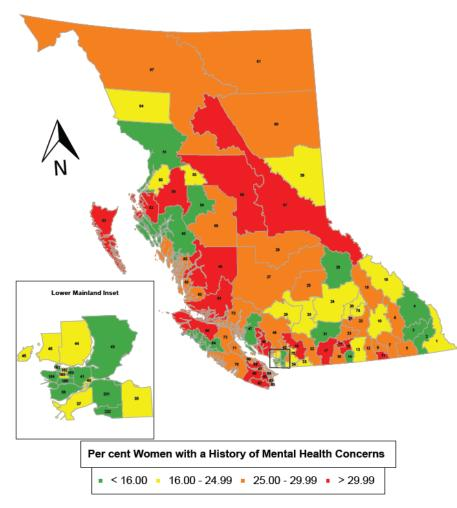
- Substance use in pregnancy has short- and long-term health consequences for babies
- 4.5% of deliveries in BC are to women who used one or more substances during pregnancy
 - marijuana, opioids, cocaine, methadone, solvents, or prescription drug misuse
- Calculation: Per cent deliveries to women who used substances





Mental Health Concerns by Resident LHA April 1, 2015 to March 31, 2016

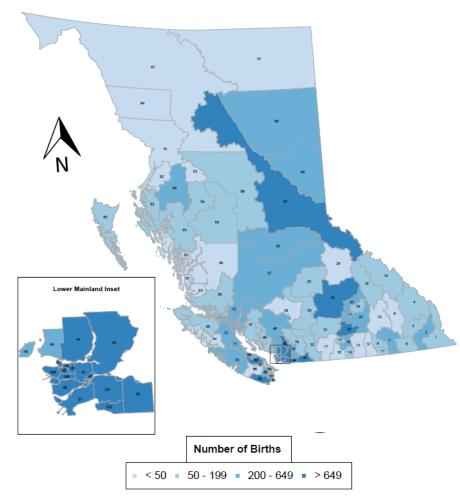
- Mental health disorders are common in pregnant and parenting women
- Untreated, they can influence the health of women, their babies, and their families
- One in five (21%) deliveries in BC are to women with a mental health concern
 - depression, anxiety, bipolar disorder, previous postpartum depression, or other
- Calculation: Per cent deliveries to women with a history of mental health concern





Total Births by Resident LHA April 1, 2015 to March 31, 2016

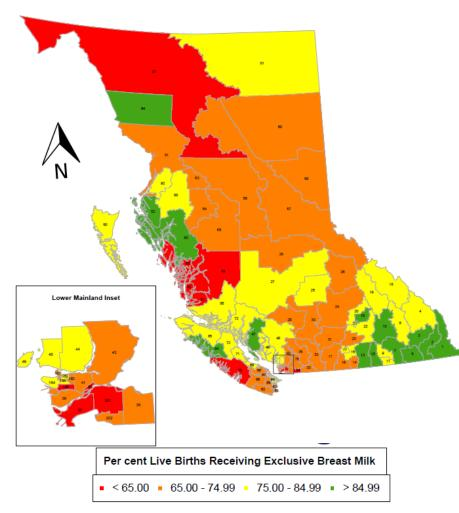
- There were 44,716
 births (live births and stillbirths) in BC from April 1, 2015 to
 March 31, 2016
- 22,823 (51%) were to residents of the Lower Mainland





Exclusive Breast Milk by Resident LHA April 1, 2015 to March 31, 2016

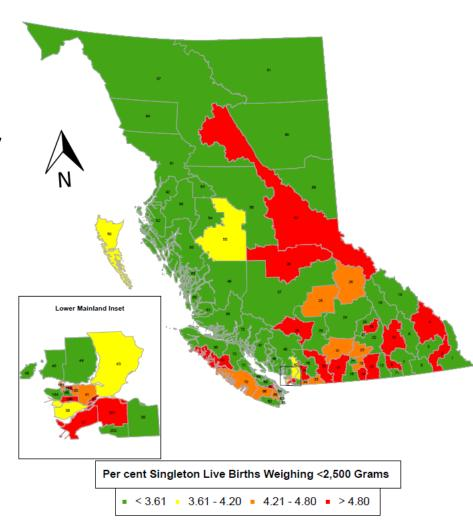
- Exclusive breast milk for the first six months provides babies with optimal nutrition
- The <u>Baby-Friendly Initiative</u>
 target for exclusive
 breastfeeding from birth to
 discharge is 75% of babies;
 LHAs shaded yellow and green
 have achieved this target
- 70% of babies born in BC receive exclusive breast milk during the birth admission
- Calculation: Per cent live births who only receive breast milk during their birth admission





Low Birth Weight by Resident LHA April 1, 2015 to March 31, 2016

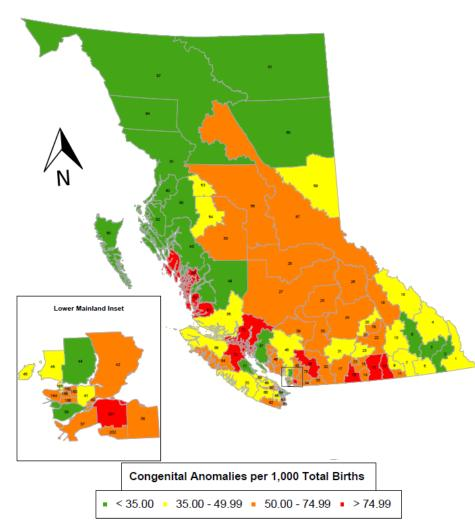
- Low birth weight can result from being born too small, too early, or both
- This indicator is used globally to reflect overall maternal and neonatal health
- The BC <u>2023 target</u> is 3.6%;
 LHAs in green have achieved this target
- **4.1**% of singleton live births in BC weighed <2,500g
- Calculation: Per cent singleton live births with a birth weight <2,500 grams





Congenital Anomalies by Resident LHA April 1, 2015 to March 31, 2016

- Congenital anomalies are a leading cause of death for children and youth in BC
- In this five-year period, 55 out of every 1,000 newborns was diagnosed with a congenital anomaly
- Calculation: births with confirmed or suspected congenital anomaly identified during the birth admission per 1,000 live births and stillbirths
- NOTES: as many congenital anomalies are not diagnosed at birth, these data are incomplete. Data reflect major and minor anomalies.





PSBC Surveillance Products

- <u>Indicators Index</u> all indicators in regular production by PSBC
- Perinatal Health Reports
- Quarterly Indicators
- <u>Facility-Level Indicators</u>
- <u>Fact Sheets</u> GDM and breastfeeding
- Special Reports including Midwifery and Robson Ten Group Classification Reports
- Resources for Analysts introductory materials for those new to analyzing PDR data locally



Subscribe to PSBC News and Updates

Quarterly newsletter tiny.cc/Perispectives



Weekly email perinatalservicesbc.ca/subscribe

What's New

More

Tuesday, February 21, 2017

Are you curious about a collaborative approach to enhancing perinatal care? Attend our workshop in May.

Friday, February 10, 2017

Read about the revisions made to the Neonatal Transfer Record (Form 1600)

